

State of Care 2016/17

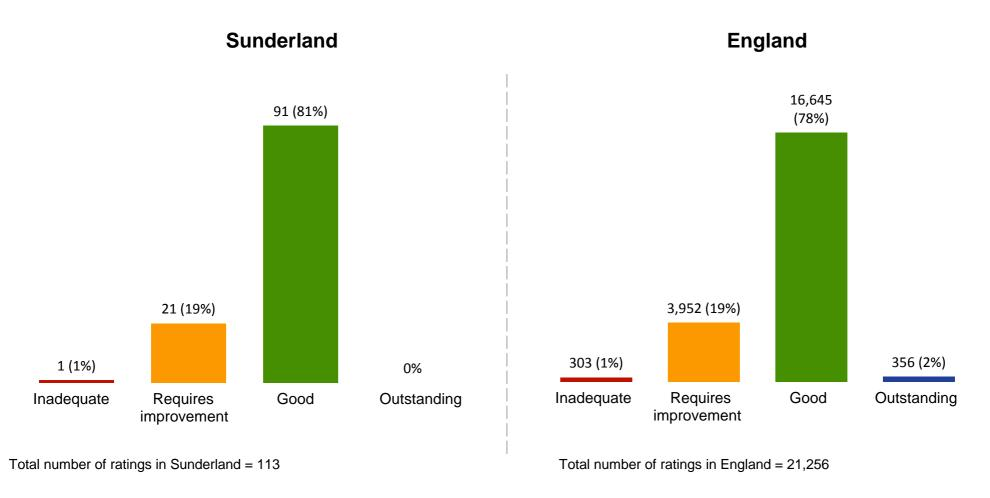
Local authority CQC ratings summary: Sunderland

Data on CQC current ratings for active locations and registered providers, 31 July 2017.

See final page for the glossary of key terms.

Adult social care overall ratings in local authority boundary of Sunderland

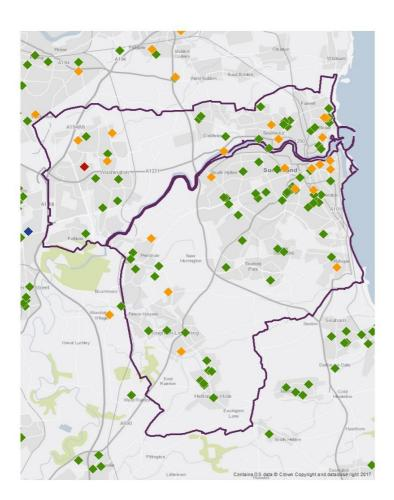




CQC ratings for active locations and registered providers, 31 July 2017

Adult social care overall ratings in Sunderland local authority area





Click here to view the interactive England map

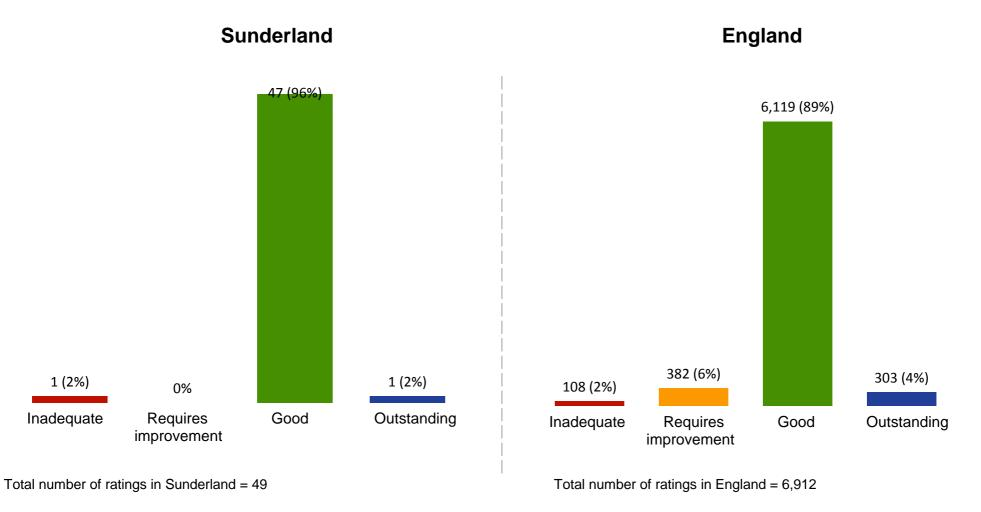
Services may sit on the same location

Outstanding	•
Good	•
Requires improvement	*
Inadequate	•
Sunderland boundary	

CQC ratings for active locations and registered providers, 31 July 2017

GP practice overall ratings in local authority boundary of Sunderland

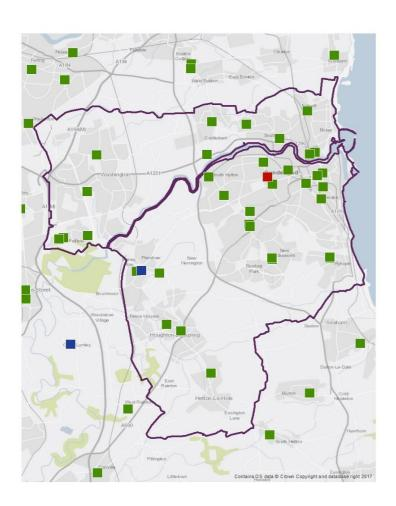




CQC ratings for active locations and registered providers, 31 July 2017

GP practice overall ratings in Sunderland local authority area





Click here to view the interactive England map

Outstanding

Good

Requires improvement

Inadequate

Sunderland boundary

Services may sit on the same location

Mental health service, hospital, and hospice overall ratings in local authority boundary of Sunderland



Acute hospitals - NHS

Sunderland Eye Infirmary
Sunderland Royal Hospital

Good

Requires improvement

Hospices

No services in boundary

Acute hospitals - independent

Spire Washington Hospital

Good

NHS mental health hospital trusts

No services in boundary

Independent mental health services

No services in boundary

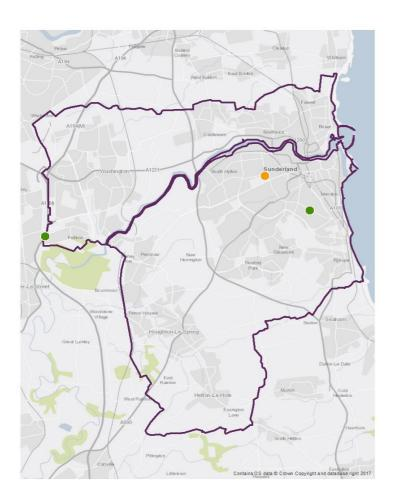
NHS community hospital trusts

No services in boundary

If no services are listed, click here for interactive map to find nearest services CQC ratings for active locations and registered providers, 31 July 2017

Mental health service, hospital, and hospice overall ratings in Sunderland local authority area





Click here to view the interactive England map

Outstanding	•
Good	•
Requires improvement	•
Inadequate	•
Sunderland boundary	

Services may sit on the same location

Glossary



Adult social care	This includes accommodation and personal care provided in residential care homes, nursing homes and specialist colleges. Personal care provided in the community; in people's homes through domiciliary care services, extra care housing, Shared Lives schemes and supported living services.
Rating	Ratings are based on a combination of inspection findings, what patients tell us, monitoring data, and information from services. Inspectors use all the available evidence and their professional judgement, reviewed to ensure consistency.
Overall rating	We ask five key questions of service providers: are they safe, effective, caring, responsive to people's needs and well-led? We rate each of the five key questions and aggregate them to give an overall rating.
Local authority	Here local authorities are based on the 152 counties and unitary authorities in England.